

Dear Parents,

Our new phonics scheme is called 'Monster Phonics' which will be used throughout school, although the primary focus will be in the infants.

The next pages outline the way Monster Phonics works, making learning fun and more memorable. Rather than relying on rote learning, Monster Phonics uses colour-coding to promote understanding, which leads to our children becoming confident, independent learners. Confidence builds their passion for school and for life.

We also have a set of reading books to support our new phonics scheme.

#### What is Monster Phonics?

The 26 letters of the alphabet and combinations of these letters make 44 speech sounds in English. The 44 sounds (phonemes) are spelt by 144 different letter combinations (graphemes). For example, the sound A is spelt several different ways, including ay (play) and ai (train).

Traditional ways of learning to spell can be time-consuming and for some children they are ineffective. Monster Phonics teaches children to read by enabling them to identify the individual graphemes (letter combinations) and blend the sounds (phonemes) together to read the word.

To support this process, Monster Phonics uses the 10 monsters to categorise all sounds into 10 simple areas. Furthermore, each monster has a different colour and that colour represents that way of spelling the sound.

# Why does it improve learning?

Children learn through the assignment of colour and the linkage of the sound, as well as seeing the colour, creating more ways of remembering the spelling.

We will be using games, songs and activities that continuously reflect this way of learning, so that structure is constantly seen, heard and experienced by your child.

Find out more about how Monster Phonics works

Visit https://monsterphonics.com/how-it-work

# **Meet the Monsters**

Long A sound



Long E sound




Long I sound



Long O sound



Long U sound and oo sound



Long ow sound



Silent Letters that have no sound



Tricky Letters that make a different sound



Black Cats - phonetic letters





# Angry Red A

a, a-e, ay, ai, ei, eigh, ea, ey

There are 8 graphemes that make the long A sound. We colour them red.

Angry Red A is a memory cue for the long A sound because he makes this sound.



Angry Red A is a kind but crazy monster. He sometimes breaks objects without thinking. He loves driving his racing car and has a monster taxi service. On Fridays, his cave becomes the Rave Cave for the weekly monster disco.

## Green Froggy

e, y, ee, ea, ie, ey, ei, i, e-e, i-e



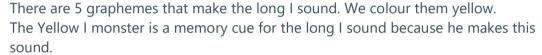


'Green Froggy is happy to dream under the tree'

'Green Froggy is a teacher at the teapot school house. She loves to drink tea and coffee and always looks forward to the weekend'

### Yellow I

i, i-e, y, igh, ie, y-e





Yellow I watches over the other monsters from his lighthouse. When there is trouble the lighthouse blinks and he jumps into action. Yellow I is a spy who goes on secret missions and loves gadgets like iPads and iPhones. He can fly when he wears his secret cloak.

### Miss Oh No

o, o-e, oa, ow, oe

There are 5 graphemes that make the long O sound. We colour them pink. Miss Oh No is a memory cue for the long O sound because she says 'Oh No!' when she bumps into things.



Miss Oh No loves to dance more than anything else in the world. She is a disco dance teacher giving lessons after school to all the monsters. She is enthusiastic but sometimes lacks coordination! Miss Oh No lives inside a pink-coated doughnut-shaped house.

#### U-Hoo

u, u-e, ew, ue, eu

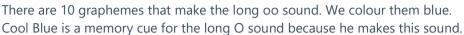
There are 5 graphemes that make the long U sound. We colour them purple. U-Hoo is a memory cue for the long U sound because he makes this sound.



U-Hoo lives in the outer universe. He calls 'Yoo-hoo!' and waves his U-shaped arms to his friends below him. He visits Monster Phonics Land by sliding down a purple tube that magically appears. U-hoo is a musician, playing the drums in the monsters band.

## Cool Blue

u, o, u-e, oo, ew, ue, ou, ui, o-e, eu





Cool Blue is a cool DJ and he also looks after the zoo. He adores animals especially kangaroos and cockatoos. Cool Blue lives in a blue moon house. His favourite DJ event is the Friday Monsters Disco. He also sings the 'Ooh' vocals in the monsters' band.

#### Brown Owl

ow, ou

There are 2 graphemes that make the ow sound. We colour them brown. Brown Owl is a memory cue for the ow sound.



Brown Owl is a Mountain Rescue Owl. She lives in a brown treehouse at the top of Monster Mountain with Bounder, her St Bernard. If a monster is lost, she'll save them. She loves comics and talks like a comic book... POW! WOW! OW! She excels at school.

### **Ghosts**

The sound cue for silent letters is "Put your fingers to your lips. Ghost letters make no sound." We colour them white. The ghosts help children to remember to write these letters in words, even though they have no sound.



The ghosts enjoy hiding and jumping out to scare the monsters. They make no sound! This is great for pretending that they are not there. They live in Tricky Witch's house and help to look after the Black Cats. They feed them and play chase games.

# Tricky Witch

Tricky letters show no grapheme-phoneme correspondence. They make a different sound to the one that has been taught. We colour them gold. For example, the 'a' in 'want' makes an 'o' sound. For Tricky letters, the cue is "Tricky Witch has cast a spell to change the sounds you know so well. Can I catch you out"?

Tricky Witch is naughty and casts 'tricky' spells in Monster Phonics Land often causing chaos. She lives in the haunted house with the ghosts and the black cats. Her nieces, the Little Witches come to visit. Tricky Witch loves jewellery and gold bling!

#### The Black Cats

The black cats make the phonetic sounds. These are the 26 letters of the alphabetic, 9 consonant digraphs and or and ur. They do not need as sound cue as they are phonetic.



The black cats are happy and playful. They like to line up in a row to make phonetic words. The cats don't understand Tricky Witch's magic or how the ghosts can disappear but they are learning how to read simple words using their letter sounds.

Free resources for parents

Activities

https://monsterphonics.com/free-phonics-worksheets/

Ideas for learning spellings

https://monsterphonics.com/free-resources/fun-ways-to-help-children-learn-phonics-spelling/

Games

https://monsterphonics.com/games/

Flashcards

https://monsterphonics.com/flashcards-2/

Information about phonics

https://monsterphonics.com/how-it-works/letters-and-sounds/

https://monsterphonics.com/how-it-works/ks1-spelling-curriculum/

https://monsterphonics.com/the-phonics-screening-check/